MPSR Series Ruggedized Magnetic Proximity Sensors



Features/Benefits

- Long life—4M operations
- Sealed contacts
- Quality construction
- Quick and easy installation
- IP69 rating
- Form C SPDT contacts

Typical Applications

- Automotive sensors and indicators
- Industrial sensors
- Factory automation equipment
- Server / storage
- Security, alarms for windows



Specifications

CONTACT RATINGS: 30 VDC 3W (0.2A maximum)
RESISTIVE

CONTACT RESISTANCE: 300 m Ω max. initial. DIELECTRIC STRENGTH: 150V DC min.

ELECTRICAL CIRCUIT: SPDT NO/NC (Contact Form C). Reed switch normally open contact opens when magnet is removed from proximity. Normally open contact contacts are held closed when magnet is within actuation range.

OPERATING TEMPERATURE: -40°F to 176°F (-40°C to 80°C).

OPERATING DISTANCE/ALIGNMENT: Operate (pull-in or make) points are nominal values with ± 10% tolerance. Release points are 110% to 150% of the operating points.

MECHANICAL & ELECTRICAL LIFE: 4 million operations.

PACKAGING: Bulk packaging, 1 switch and magnet pairs per package.

Materials

HOUSING/SPACER/COVER: Aluminum, black.

REED SWITCH: Rhodium coated reed contacts in hermetically sealed, nitrogen filled glass capsule. Used in closed loop circuits.

WIRE LEADS: UL 1061/ UL1007 / UL2468

All are 22 AWG wire: stranded, made of copper or

aluminum; Length: 2 meters with ends stripped; Jacket: Stainless

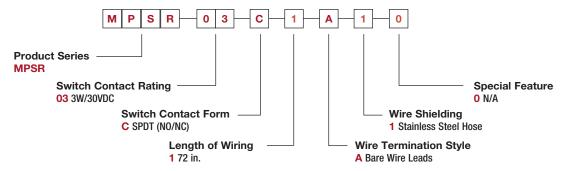
POTTING (around wires): Epoxy.

MAGNETS: NdFeB

NOTE: Specifications and materials listed above are for switches with standard options. For information on specific and custom switches, consult Customer Service Center.

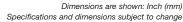
How To Order

Our easy build-a-switch concept allows you to mix and match options to create the switch you need. To order, select desired option from each category and place it in the appropriate box.



^{*} Please consult factory to see if your custom application requirements can be accommodated by a tailored solution



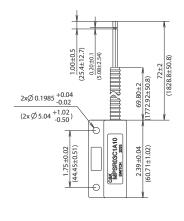


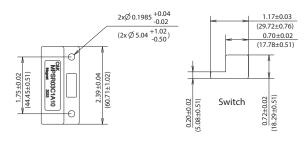


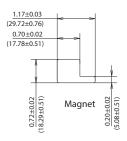


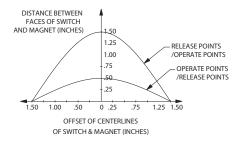
MPSR Series Ruggedized Magnetic Proximity Sensors

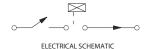
Dimensions unit: inch (mm)











Actuating Positions

When installing recessed and surface mount contacts, magnet position Gap distance is a combination of the horizontal and vertical plane is very important. The switch and magnet must always be parallel or end to end, and never in a 'T' configuration.


Gap Distance

separation of the switch and magnet. Example: if a recessed magnet is 1/4" off the centerline of the switch, the make gap is reduced by 1/4"

Correct Configuration



Incorrect Configuration



Center Alignment



Off Center Alignment





Dimensions are shown: Inch (mm) Specifications and dimensions subject to change



www.ckswitches.com

E-33