Features/Benefits

- **Typical Applications** Thermoset UL 94V-0 housing
- Rugged construction
- Variety of actuator and termination options
- RoHS compliant

- Small equipment
- Shut-off switch







Specifications

CONTACT RATING:

9201 Model:

GP (general purpose)

6 AMPS 125 VAC 50/60 Hz T85 10,000 cycles (10E3)

3 AMPS 250 VAC 50/60 Hz T85 10,000 cycles

R (resistive)

6 AMPS 30 VDC T85 10,000 cycles

9221 Model:

GP (general purpose)

10 AMPS 125 VAC 50/60 Hz T85 10,000 cycles

5 AMPS 250 VAC 50/60 Hz T85 10,000 cycles

R (resistive)

10 AMPS 30 VDC T85 10,000 cycles

ELECTRICAL LIFE: 25,000 make-and-break cycles at full load.

CONTACT RESISTANCE: Below 10 m Ω typ. initial @

2-4 V DC, 100 mA.

INSULATION RESISTANCE: $10^9 \Omega$ min.

DIELECTRIC STRENGTH: 2,500 Vrms min. @ sea level.

OPERATING TEMPERATURE: -30°C to 85°C.

SOLDERABILITY: Per MIL-STD-202F method 208D, or

EIA RS-186E method 9 (1 hour steam aging).

Materials

CASE: Diallyl phthalate (DAP) (UL 94V-0). ACTUATOR: Nylon, black standard.

FRAME-REAR MOUNT OPTIONS: Spring steel, black.

BUSHING: Brass, nickel plated. HOUSING: Stainless steel.

SWITCH SUPPORT: Brass or steel, matte-tin plated.

MOUNTING BRACKET: Stainless steel.

END CONTACTS: 9201 Model: Coin silver, silver plated.

9221 Model: Silver cadmium oxide.

CENTER CONTACTS: Copper alloy, silver plated

ALL TERMINALS: 9201 Model: Copper alloy, silver plated.

9221 Model: Copper alloy, matte-tin plated.

TERMINAL SEAL: Epoxy.

HARDWARE: Nut, Screw & Lockwasher: Stainless steel. Standoff: Nylon standard, aluminum available, consult Customer Service Center.

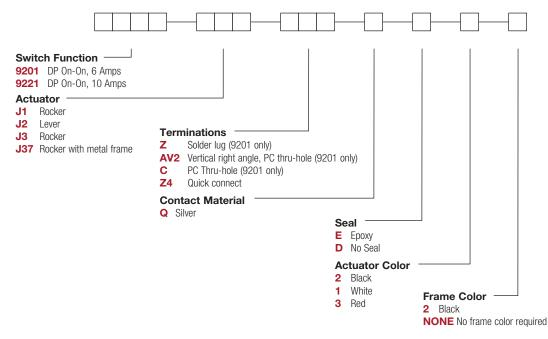
*Cadmium used in electrical contacts is acceptable for RoHS.

NOTE: Any models supplied with Q contact material are RoHS compliant.

NOTE: Specifications and materials listed above are for switches with standard options. For information on specific and custom switches, consult Customer Service Center.

Build-A-Switch

To order, simply select desired option from each category and place in the appropriate box. Available options are shown and described on pages G-52 through G-55. For additional options not shown in catalog, consult Customer Service Center.

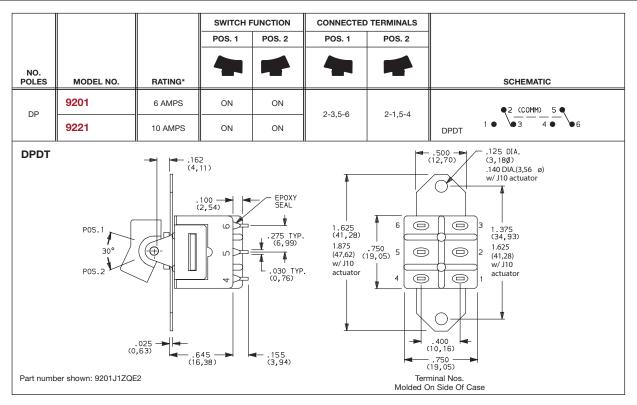




Dimensions are shown: Inches (mm) Specifications and dimensions subject to change

Power Rocker and Lever Handle Switches

SWITCH FUNCTION



All 9000 Series models meet international dimensional and electrical requirements.





* See CONTACT MATERIAL, page G-54, for complete ratings.

9221 model must be ordered with Z4 terminations and D seal option.

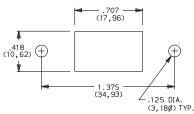
ACTUATOR-PANEL MOUNT

OPTION CODE	ACTUATOR COLOR	
2	BLACK	
1	WHITE	
3	RED	

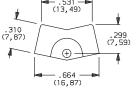
Finish: Matte. Other colors, custom actuator markings and legends available, consult Customer Service Center.

NOTE: Hardware: two each-mounting screws, nuts, lockwashers and standoffs for 1/8 inch thick panel are supplied standard on all switches with panel mounting brackets. Actuators available separately, see page G-55. Hardware available separately, see Technical Data section of this catalog.

PANEL MOUNTING





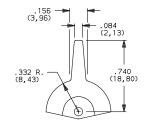







J2 LEVER

J1 ROCKER





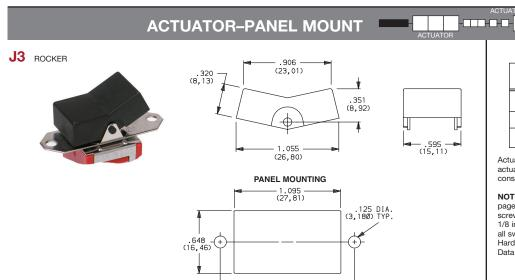




Dimensions are shown: Inches (mm) Specifications and dimensions subject to change







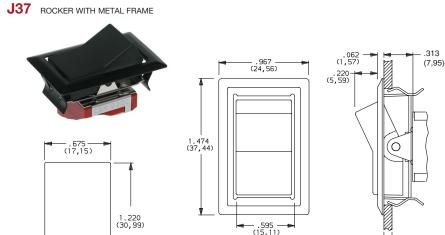
OPTION CODE	ACTUATOR COLOR	
2	BLACK	
1	WHITE	
3	RED	

Actuator finish: Matte. Other colors, custom actuator markings and legends available, consult Customer Service Center.

NOTE: Actuators available separately, see page G-55. Hardware: two each - mounting screws, nuts, lockwashers and standoffs for 1/8 inch thick panel are supplied standard on all switches with panel mounting brackets. Hardware available separately, see Technical Data section of this catalog.

ACTUATOR-REAR MOUNT





PANEL MOUNTING

.005 R. MAX. (0,13) TYP.

.400 TYP. (10,16)

.030 THK. (0,76)

Z SOLDER LUG

.080 TYP.

9201 Only

OPTION CODE	ACTUATOR COLOR	
2	BLACK	
1	WHITE	
3	RED	

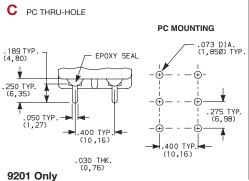
OPTION CODE	FRAME COLOR	
2	BLACK	

Actuator finish: Matte. Frame finish: Gloss. Other colors, custom actuator markings and legends available, consult Customer

NOTE: Actuators & frames available separately, see page G-55. Hardware: two each—mounting screws, nuts, lockwashers and standoffs for 1/8 inch thick panel are supplied standard on all switches with panel mounting brackets. Hardware available separately, see Technical Data section of this catalog.

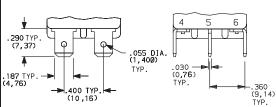
TERMINATIONS

Not available with AV2 termination.





PANEL THICKNESS .062 TO .125 (1,57) (3,18)



9201 and 9221

NOTE: Only termination available with 9221 model. Must be ordered with D seal option. Mating terminal standard Nema .187" quick connect.



Dimensions are shown: Inches (mm) Specifications and dimensions subject to change

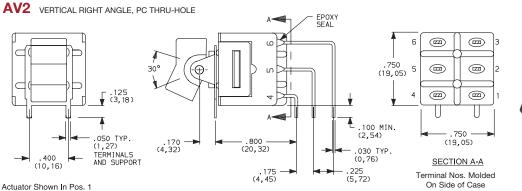


www.ckswitches.com

9000 Series

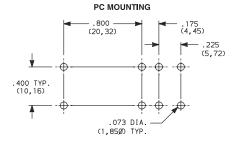
Power Rocker and Lever Handle Switches

TERMINATIONS





9201J1AV2QE2 Vertical Actuation **DPDT**



9201 Only

NOTE: Terminal bend radii and lead-in manufacturing option. Terminal spacing greater than 3mm at all points.

CONTACT MATERIAL



OPTION CODE	MODEL	CONTACT MATERIAL	TERMINAL PLATING	RATINGS
	9201	SILVER 1,2	SILVER OR TIN ^{2,5}	GP (general purpose) 6 AMPS 125 VAC 50/60 Hz T85 10,000 cycles (10E3) 3 AMPS 250 VAC 50/60 Hz T85 10,000 cycles R (resistive) 6 AMPS 30 VDC T85 10,000 cycles
Q	9221	SILVER CADMIUM OXIDE 3,4,6	TIN ⁵	GP (general purpose) 10 AMPS 125 VAC 50/60 Hz T85 10,000 cycles 5 AMPS 250 VAC 50/60 Hz T85 10,000 cycles R (resistive) 10 AMPS 30 VDC T85 10,000 cycles

- * Note: See Technical Data section of this catalog for RoHS compliant and compatible definitions and specifications.
 - ¹ END CONTACTS: Coin silver, silver plated.
 - 2 CENTER CONTACTS & ALL TERMINALS: Copper alloy, silver plated.
 - ³ END CONTACTS: Silver cadmium oxide.
 - ⁴ CENTER CONTACTS: Copper alloy, silver plated.
 - ⁵ Z4 TERMINALS ONLY: Copper alloy, tin plated.
 - ⁶ Cadmium used for electrical contacts is acceptable for RoHS.

NOTE: Any models supplied with Q contact material is RoHS compliant.

9221 model must be ordered with Z4 terminations and D seal option.

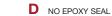
All 9000 Series models meet international dimensional and electrical requirements. c 15

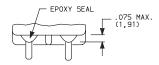














Not available with 9221 model or Z4 terminations

Must be ordered with 9221 model and Z4 termination.



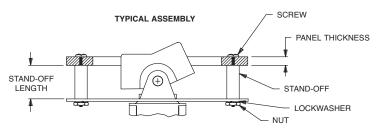
Specifications and dimensions subject to change



9000 Series **Power Rocker and Lever Handle Switches**

AVAILABLE HARDWARE

Panel mounting hardware for rocker and lever handle switches is available separately. Mounting hardware consists of two screws, two nuts, two standoffs and two lockwashers per switch, and is available for panel thicknesses of 1/16, 3/32 and 1/8 inch. See part numbers below.



J1 & J2 actuators

PART NO.	PANEL THK.	STANDOFF LENGTH
761101000	1/16 IN. (1,59)	.295 (7,49)
761102000	3/32 IN. (2,38)	.264 (6,71)
761103000	1/8 IN. (3,18)	.233 (5,92)

J1 Actuator



PART NO. **776A01000** WHITE 776A02263 BLACK 776A03000 RED

Material: Nylon Finish: Matte

J2 Actuator



PART NO.

760501000 WHITE 760502263 BLACK 760503000 RED

Material: Nylon Finish: Matte

J3, J37 Actuators



PART NO.

766601000 WHITE 766602263 BLACK **766603000** RED

Material: Nylon Finish: Matte

Frame for J37 Actuators



PART NO. 445400746 BLACK ENAMEL

Material: Spring Steel

NOTE: Additional nuts, screws and lockwashers available separately, see Technical Data section of this catalog.

Other colors available, consult Customer Service Center.

