MS Series Small Size Snap-acting Switches

Features/Benefits

- Detect interlock and movement
- Different lever options
- Various operating forces
- Extended mechanical life
- UL approval on some designs
- Customization available
- RoHS compatible and compliant

Typical Applications

- Office equipment
- Consumer electronics
- Appliances
- Audio & visual equipment
- Medical
- Industrial meters



Specifications

CONTACT ARRANGEMENT: SPDT

CONTACT RATING: 5 A @ 125 VAC / 3 A @ 250 VAC OPERATING LIFE: 1,000,000 cycles without load

6,000 cycles with load UL

INITIAL CONACT RESISTANCE: 100 m½ max. INSULATION RESISTANCE: 100 M½ min. @ 500 VDC DIELECTRIC STRENGTH: 1000 VAC (50-60 Hz) OPERATING TEMPERATURE: -40°C to + 85°C

OPERATING FORCE: 130 ± 30 gf PRE-TRAVEL (PT): 0.6 mm max. OVERTRAVEL: 0.5 mm max.

OPERATING POSITION (OP): $8.40 \pm 0.40 \text{ mm}$

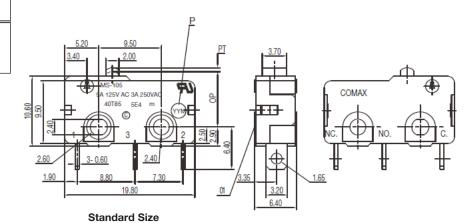
Materials

COVER: PBT (UL94V-0)
HOUSING: PBT (UL94V-0)
KNOB: PBT (UL94V-0)
TERMINALS: Silver plated

NOTE: Specifications and materials listed above are for switches with standard options. For information on specific and custom switches, consult Customer Service Center.

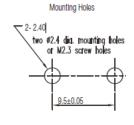
PART NUMBER

MS-105A01





SCHEMATIC



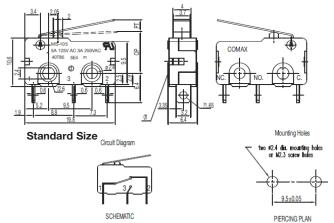
PIERCING PLAN



Dimensions are shown: Inches (mm) Specifications and dimensions subject to change

PART NUMBER

MS-105A01-01



Specifications

CONTACT ARRANGEMENT: SPDT

CONTACT RATING: 5 A @ 125 VAC / 3 A @ 250 VAC OPERATING LIFE: 1,000,000 cycles without load

6,000 cycles with load UL

INITIAL CONACT RESISTANCE: 100 m½ max. INSULATION RESISTANCE: 100 M ½ min. @ 500 VDC DIELECTRIC STRENGTH: 1000 VAC (50-60 Hz) OPERATING TEMPERATURE: -40°C to + 85°C

OPERATING FORCE: 65 ± 20 gf PRE-TRAVEL (PT): 3.0 mm max. OVERTRAVEL: 1.0 mm max.

OPERATING POSITION (OP): 9.40 ± 1.0 mm

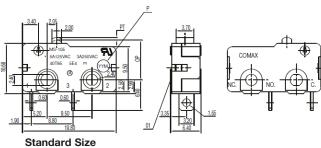
Materials

COVER: PBT (UL94V-0) HOUSING: PBT (UL94V-0) KNOB: PBT (UL94V-0) TERMINALS: Silver plated

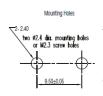
NOTE: Specifications and materials listed above are for switches with standard options. For information on specific and custom switches, consult Customer Service Center.

PART NUMBER

MS-105B01







PIERCING PLAN

Specifications

CONTACT ARRANGEMENT: SPST

CONTACT RATING: 5 A @ 125 VAC / 3 A @ 250 VAC OPERATING LIFE: 1,000,000 cycles without load

6,000 cycles with load UL

INITIAL CONACT RESISTANCE: 100 m½ max. INSULATION RESISTANCE: 100 M ½ min. @ 500 VDC DIELECTRIC STRENGTH: 1000 VAC (50-60 Hz) OPERATING TEMPERATURE: -40°C to + 85°C

OPERATING FORCE: 230 ± 50 gf PRE-TRAVEL (PT): 0.6 mm max. OVERTRAVEL: 0.5 mm max.

OPERATING POSITION (OP): $8.40 \pm 0.40 \text{ mm}$

Materials

COVER: PBT (UL94V-0) HOUSING: PBT (UL94V-0) KNOB: PBT (UL94V-0) TERMINALS: Silver plated

NOTE: Specifications and materials listed above are for switches with standard options. For information on specific and custom switches, consult Customer Service Center.

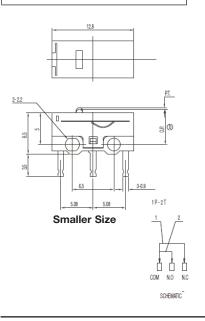


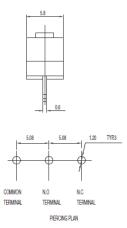


MS Series Small Size Snap-acting Switches

PART NUMBER

MS-118305





Specifications

CONTACT ARRANGEMENT: SPDT CONTACT RATING: 0.1 A @ 30 VDC

OPERATING LIFE: 500,000 cycles without load

50,000 cycles with load

INITIAL CONACT RESISTANCE: 50 m½ max.

INSULATION RESISTANCE: 100 M ½ min. @ 500 VDC DIELECTRIC STRENGTH: 1000 VAC (50-60 Hz) OPERATING TEMPERATURE: -20°C to + 70°C

OPERATING FORCE: 70 ± 40 gf PRE-TRAVEL (PT): 0.50 mm max. OVERTRAVEL: 0.5 mm min.

OPERATING POSITION (OP): 5.50 ± 0.30 mm

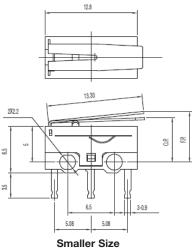
Materials

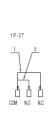
COVER: PBT (UL94V-0) HOUSING: PBT (UL94V-0) KNOB: PBT (UL94V-0) TERMINALS: Silver plated

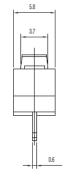
NOTE: Specifications and materials listed above are for switches with standard options. For information on specific and custom switches, consult Customer Service Center.

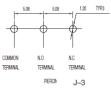
PART NUMBER

MS-118305-A









Specifications

CONTACT ARRANGEMENT: SPDT CONTACT RATING: 0.1 A @ 30 VDC

OPERATING LIFE: 500,000 cycles without load

50,000 cycles with load

INITIAL CONACT RESISTANCE: 50 m1/2 max.

INSULATION RESISTANCE: 100 M 1/2 min. @ 500 VDC DIELECTRIC STRENGTH: 1000 VAC (50-60 Hz) OPERATING TEMPERATURE: -20°C to + 70°C

OPERATING FORCE: 25 ± 15 gf OVERTRAVEL: 0.5 mm min.

OPERATING POSITION (OP): $6.0 \pm 0.80 \text{ mm}$

FREE POSITION (FP): 8.5mm max.

Materials

COVER: PBT (UL94V-0) HOUSING: PBT (UL94V-0) KNOB: PBT (UL94V-0) TERMINALS: Silver plated

NOTE: Specifications and materials listed above are for switches with standard options. For information on specific and custom switches, consult Customer Service Center.



Dimensions are shown: Inches (mm) Specifications and dimensions subject to change

PART NUMBER MS-118405 12.8 **Smaller Size**

N.O

SCHEMATIC

TERMINAL

PIERCING PLAN

Specifications

CONTACT ARRANGEMENT: SPDT CONTACT RATING: 0.1 A @ 30 VDC

OPERATING LIFE: 500,000 cycles without load

50,000 cycles with load

INITIAL CONACT RESISTANCE: 50 m1/2 max.

INSULATION RESISTANCE: 100 M ½ min. @ 500 VDC DIELECTRIC STRENGTH: 1000 VAC (50-60 Hz) OPERATING TEMPERATURE: -20°C to + 70°C

OPERATING FORCE: 70 ± 40 gf PRE-TRAVEL (PT): 0.50 mm max. OVERTRAVEL: 0.5 mm min.

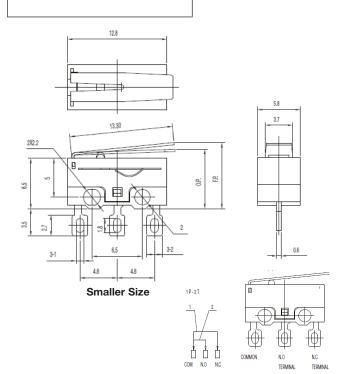
OPERATING POSITION (OP): 7.0 ± 0.30 mm

Materials

COVER: PBT (UL94V-0) HOUSING: PBT (UL94V-0) KNOB: PBT (UL94V-0) TERMINALS: Silver plated

NOTE: Specifications and materials listed above are for switches with standard options. For information on specific and custom switches, consult Customer

PART NUMBER MS-118405-A



SCHEMATIC

Specifications

CONTACT ARRANGEMENT: SPDT CONTACT RATING: 0.1 A @ 30 VDC

OPERATING LIFE: 500,000 cycles without load

50,000 cycles with load

INITIAL CONACT RESISTANCE: 50 m½ max.

INSULATION RESISTANCE: 100 M ½ min. @ 500 VDC DIELECTRIC STRENGTH: 1000 VAC (50-60 Hz) OPERATING TEMPERATURE: -20°C to + 70°C

OPERATING FORCE: 25 ± 15 gf OVERTRAVEL: 0.5 mm min.

OPERATING POSITION (OP): 7.5 ± 0.80 mm

FREE POSITION (FP): 10 mm max.

Materials

COVER: PBT (UL94V-0) HOUSING: PBT (UL94V-0) KNOB: PBT (UL94V-0) TERMINALS: Silver plated

NOTE: Specifications and materials listed above are for switches with standard options. For information on specific and custom switches, consult Customer Service Center.



Specifications and dimensions subject to change



15 Jul 20