Features/Benefits

- Compact size—small footprint
- Single and double pole models
- PC and panel mounting options available Medical Equipment
- RoHS compliant



Models Available

Specifications

- CONTACT RATING: Q contact material (TX01 models): 3 AMPS @ 120 V AC or 28 V DC. All other models: 2 AMPS @ 120 V AC or 28 V DC. See page G-49 for additional ratings.
- ELECTRICAL LIFE: TX01 models: 60.000 make-and-break cycles at full load. All other models: 30,000 cycles.
- CONTACT RESISTANCE: Below 20 m Ω typ. initial @ 2-4 V DC, 100 mA, for both silver and gold plated contacts.
- INSULATION RESISTANCE: $10^9 \Omega$ min.
- DIELECTRIC STRENGTH: 1000 Vrms min. @ sea level.

OPERATING TEMPERATURE: -30°C to 85°C.

SOLDERABILITY: Per MIL-STD-202F method 208D, or EIA RS-186E method 9 (1 hour steam aging).

NOTE: Any models supplied with B, G, P, Q or R contact material are RoHS compliant.

NOTE: Specifications and materials listed above are for switches with standard options. For information on specific and custom switches, consult Customer Service Center.

Typical Applications

- Telecommunications
- Instrumentation





Materials

CASE: Glass filled nylon 6/6, flame retardant, heat stabilized or diallyl phthalate (DAP), (UL 94V-0) or glass filled nylon 4/6, flame retardant, heat stabilized.

ACTUATOR: Nylon, black standard.

BUSHING: Brass, nickel plated.

HOUSING: Stainless steel.

SWITCH SUPPORT: Brass, matte-tin plated.

MOUNTING BRACKET: Stainless steel.

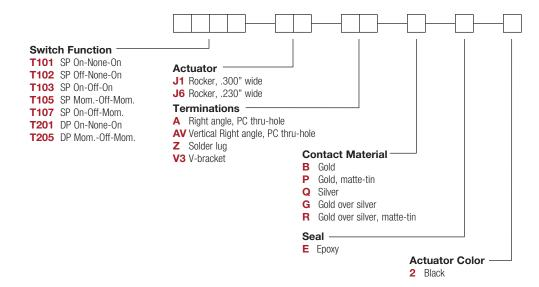
- END CONTACTS: B contact material: Copper alloy, with gold plate over nickel plate. Q contact material: Coin silver, silver plated. See page G-49 for additional contact materials.
- CENTER CONTACTS & TERMINALS: B contact material: Copper alloy, with gold plate over nickel plate. Q contact material: Copper alloy, silver plated. See page G-49 for additional contact materials.

TERMINAL SEAL: Epoxy.

HARDWARE: Nut, Screws & Lockwasher: Stainless steel. Standoff: Nylon standard.

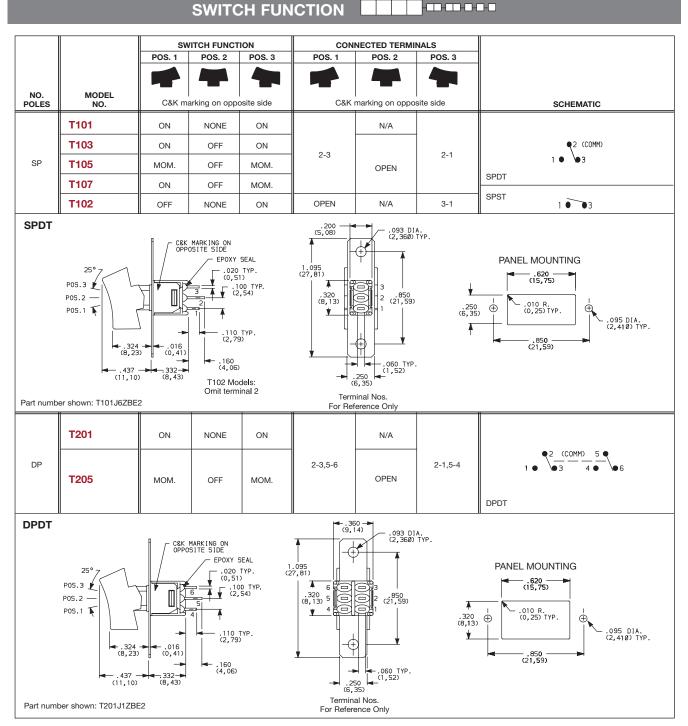
Build-A-Switch

To order, simply select desired option from each category and place in the appropriate box. Available options are shown and described on pages G-46 through G-50. For additional options not shown in catalog, consult Customer Service Center. All models have epoxy terminal seal and are compatible with all "bottom-wash" PCB cleaning methods.









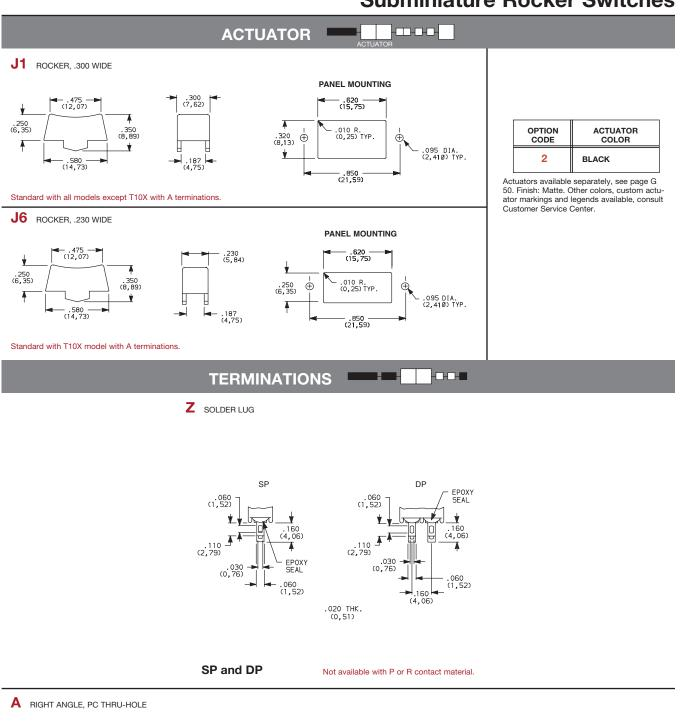
MOM. = Momentary

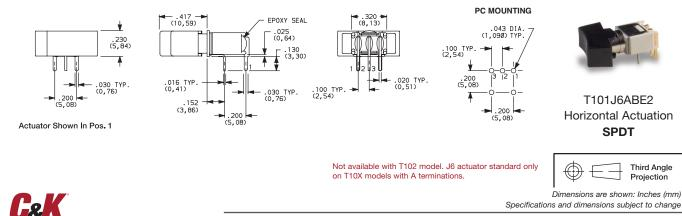
All models Number and a potions when ordered with G, Q or R contact material.

G







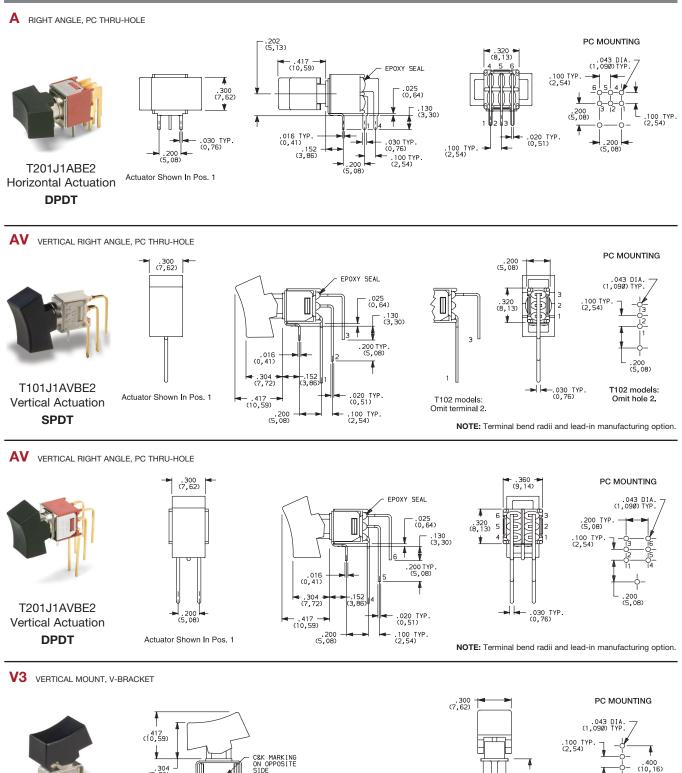


Rocker

G

www.ckswitches.com

-----**TERMINATIONS**



Rocker

G

Dimensions are shown: Inches (mm)

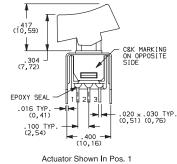
Specifications and dimensions subject to change

T102 models: Omit center hole.

-2

T101J1V3BE2

SPDT







.352

.130 (3,30

.200 (5,08)

.030 TYP.

Third Angle

Projection

TERMINATIONS

V3 VERTICAL MOUNT, V-BRACKET

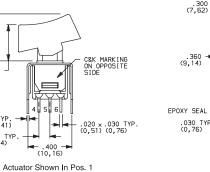
,417 (10,59)

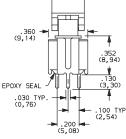
1

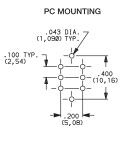
.304

.016 TYP. (0,41)

> .100 TYP (2,54)









T201J1V3BE2 DPDT

CONTACT MATERIAL

OPTION CODE	CONTACT MATERIAL	TERMINAL PLATING	RATINGS	
В		GOLD ¹	LOW LEVEL/	0.4 VA MAX. @ 20 V AC OR DC MAX.
Р	GOLD ³	MATTE-TIN ⁶	DRY CIRCUIT	
Q	SILVER ^{4,5}	SILVER 5	POWER	TX01 MODELS: 3 AMPS @ 120 V AC OR 28 V DC. ALL OTHER MODELS: 2 AMPS @ 120 V AC OR 28 V DC.
G	GOLD OVER SILVER ^{2,3}	GOLD ³	LOW LEVEL/DRY CIRCUIT OR POWER	TX01 MODELS: 0.4 VA MAX @ 20 V AC OR DC MAX. OR 3 AMPS @ 120 V AC OR 28 V DC. ALL OTHER MODELS: 0.4 VA MAX @ 20 V AC OR DC MAX. OR 2 AMPS @ 120 V AC OR 28 V DC.
R		MATTE-TIN ⁶		

* Note: See Technical Data section of this catalog for RoHS compliant and compatible definitions and specifications.

¹ CONTACTS & TERMINALS: Copper alloy, with gold plate over nickel plate.

² END CONTACTS: Coin silver, with gold plate over nickel plate.

³ CENTER CONTACTS & ALL TERMINALS: Copper alloy, with gold plate over nickel plate.

⁴ END CONTACTS: Coin silver, silver plated.

 5 CENTER CONTACT & ALL TERMINALS: Copper alloy, silver plated.

⁶ TERMINALS: Copper alloy, with matte-tin over nickel plate.

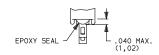
NOTE: Any models supplied with B, G, P, Q & R contact material are RoHS compliant.

All models **N** with all options when ordered with G, Q, or R contact material. B contact material standard with A, AV, V3 terminations. Q contact material standard with C & Z terminations.

P & R contact materials not available with Z terminations.



E EPOXY SEAL



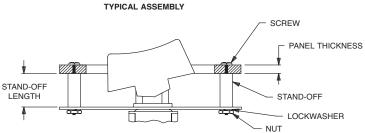






AVAILABLE HARDWARE

Panel mounting hardware for rocker and lever handle switches is available separately. Mounting hardware consists of two screws, two nuts, two standoffs and two lockwashers per switch, and is available for panel thicknesses of 1/16, 3/32 and 1/8 inch. See part numbers below.



PART NO.	PANEL THK.	STANDOFF LENGTH
761101000	1/16 IN. (1,59)	.295 (7,49)
761102000	3/32 IN. (2,38)	.264 (6,71)
761103000	1/8 IN. (3,18)	.233 (5,92)

NOTE: Additional nuts, screws and lockwashers available separately, see Technical Data section of this catalog.





PART NO. 468002263 BLACK

Material: Nylon Finish: Matte

J1 Actuator

NOTE: Other colors, custom actuator markings and legends available, consult Customer Service Center.

PART NO. 468102263 BLACK

Material: Nylon Finish: Matte

J6 Actuator

TTT

G



