# GS Series Sealed Ultraminiature Slide Switches

### Features/Benefits

- Ultraminiature design saves PCB space
- Sealed construction, process compatible with most PCB wash processes
- Available in thru-hole and surface mount
- Long life contact design
- RoHS compliant

# Typical Applications

- Computer peripherals & network products
- Test & measurement equipment
- Telephone & cable modems



## **Specifications**

CONTACT RATING: 0.4 VA max. @ 20 V AC or DC max.

MECHANICAL & ELECTRICAL LIFE: 40,000 make-and-break
cycles at full load.

CONTACT RESISTANCE: Below 50 m  $\Omega$  typ. initial @ 2–4 V DC, 100 mA.

INSULATION RESISTANCE:  $10^9 \Omega$  min.

DIELECTRIC STRENGTH: 500 Vrms min. @ sea level. STORAGE & OPERATING TEMPERATURE: -40°C to 85°C.

SOLDERABILITY: Per MIL-STD-202F method 208D, or EIA RS-186E method 9 (1 hour steam aging).

PACKAGING: Switches available in embossed anti-static tape and reels per EIA 481A. Some models available on embossed anti-static tape and reels per EIA 481-3, consult Customer Service Center.

#### **Materials**

HOUSING & BASE: Glass filled 4/6, flame retardant, heat stabilized (UL 94V-0).

ACTUATOR: Polyetherimide PEI (UL 94V-0), with standard internal seal.

SWITCH SUPPORT: Brass, matte-tin plated.

MOVABLE CONTACT: Copper with gold plate over nickel plate. STATIONARY CONTACTS: Copper alloy, with gold plate over nickel plate.

TERMINALS: Copper alloy, with gold plate over nickel plate. TERMINAL SEAL: Epoxy. All terminals insert molded.

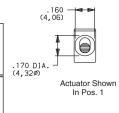
NOTE: All models are RoHS compliant and compatible with all options.

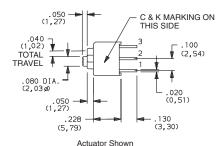
**NOTE:** Specifications and materials listed above are for switches with standard options. For information on specific and custom switches, consult Customer Service Center.

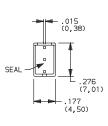
#### **How To Order**

Complete part numbers for GS Series Sealed Ultraminiature Slide Switches are shown below and on page I-18.

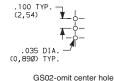
	SWITCH FUNCTION		
	POS.1	POS. 2	
PART NUMBER		ď	SCHEMATIC
GS01MCBE	ON	ON	2 (COMM)
Conn. Terms.	2-1	2-3	1 <b>●</b>
GS02MCBE	OFF	ON	1 • 3
Conn. Terms.	OPEN	3-1	SPST
GS04MCBE	ON	OFF	1 • 3
Conn. Terms.	1-3	OPEN	SPST







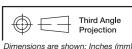
PC MOUNTING







GS01MCBE SPDT



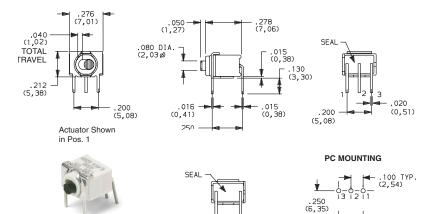
Specifications and dimensions subject to change



GS01MABE

Horizontal Actuation

**SPDT** 

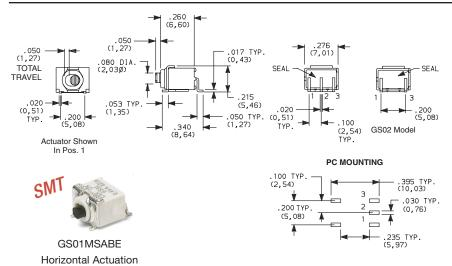


GS02 Model

.035 DIA.

(0,89Ø) TYP.

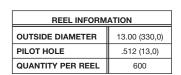
	SWITCH FUNCTION		
	POS.1	POS. 2	
PART NUMBER			SCHEMATIC
GS01MABE	ON	ON	2 (COMM)
Conn. Terms.	2-1	2-3	SPDT
GS02MABE	OFF	ON	1 • 3
Conn. Terms.	OPEN	3-1	SPST
GS04MABE	ON	OFF	1 • 3
Conn. Terms.	1-3	OPEN	SPST



	SWITCH FUNCTION		
	POS.1	POS. 2	
PART NUMBER			SCHEMATIC
GS01MSABE	ON	ON	2 (COMM)
Conn. Terms.	2-1	2-3	1 <b>●</b> ●3 SPDT
GS02MSABE	OFF	ON	3 • 1
Conn. Terms	OPEN	3-1	SPST
GS04MSABE	ON	OFF	1 • 3
Conn. Terms.	1-3	OPEN	SPST

# **TAPE & REEL**

FOR PART NUMBERS GS01MSABE, GS02MSABE, GS04MSABE



**SPDT** 

